The Content and Format of a Professional Development Program and Its Attitudinal Effect on Teachers of Mathematics

Gail M. Gallitano and Kathleen Jackson

Abstract - The West Chester University Teachers Teaching with Technology Pre-Service/In-Service Professional Development Program housed at West Chester University located in Pennsylvania, USA, has provided professional development in the area of technology for thousands of high school and middle school mathematics teachers around the world. Each summer the program offers several graphing institutes handheld for teachers of mathematics/science. These workshops provide a breeding ground for a new and improved teacher of mathematics. Improved methods of teaching undoubtedly lead to more advanced students. In this study eight different workshops were studied. Two of these workshops were 3 consecutive full days long and the rest were 5 consecutive full days long. The same attitudinal survey was administered both before each workshop and again at the conclusion of each workshop. The study included 63 educators, mostly mathematics teachers. This study showed that a five day institute is more effective than a three day institute and that graphing calculator institutes have a positive attitudinal affect on teachers of mathematics.

Keywords - Graphing handhelds; Mathematics education; Professional development; Teacher attitudes.

I. Introduction

Professional development is a continual process. There are both content and pedagogical areas that teachers must be kept abreast of; and, there are new issues today and new pedagogical methods that are preferred over the time-honored ones (Koolbreeze, 2009). Veteran teachers need ongoing and regular opportunities to learn from one another. Professional development should be ongoing, experiential, collaborative, and connected to and derived from working with students and understanding their culture. Research shows that an inspiring and informed teacher is the most important school-related

influencing factor student achievement (Edutopia Staff, 2008). Undoubtedly, great effort and sufficient resources should be put into professional development programs for educators. "Teachers should be provided with opportunities to improve upon their qualifications through quality improvement programs. Under the quality improvement programs a variety of short term courses need to be provided to meet the training needs for all levels of faculty" (Iyer, 2009).

needing In addition to professional development, mathematics teachers also need to embrace technology in the mathematics "Using technology in teaching is classroom. becoming more and more critical in the global information age. The U.S. Congress Office of Technology Assessment has said that a lack of training for teachers in using technology greatly impedes the ability to integrate technology into the classroom; and The U.S. Congress Office of Technology Assessment also offers an overview of research-based tips and suggestions for training teachers to use technology" (Butler, For example calculators, when used 2008). appropriately, can be a learning tool for mathematics. "Appropriate use of calculators is a way of increasing the amount and the quality of learning afforded students during the course of their mathematics education" (Pomerantz, 1997). Calculators are a valuable educational tool and help to alleviate monotonous tasks and assist with the conceptual development of higher mathematical concepts. The major mathematical organizations NCTM, AMATYC, and MAA developed standards which provide have guidelines for mathematics instruction in grades K-12 and in some areas of the undergraduate mathematics curriculum (Gallitano et al., 2009). Reform efforts in mathematics instruction emphasize the "Rule of Three: every

mathematical topic should be presented from the symbolic, algebraic, and graphic approach" (Clutter, 1999). It's important that mathematics transferors of knowledge educate our students and prepare them for a society that is very technologically oriented.

II. Statement of the Problem

For mathematics teachers both professional development and embracing technology in the classroom is essential for excellence. It is important that teachers show to the students an alternative and practice way for the theoretical constructs explained during the lecture" (Ando et al., 2009). Any improvement in education must start with improvement of the teachers already in the classroom (Wu, 1999). "Learning should be seen as an active, cognitive, constructive, significant, mediated and self-regulated process" (Viamonte, 2010). Professional development helps mathematics teachers to enrich and remediate their knowledge. Therefore, the more effective the professional development program the more advantageous it will be for both the Attributes of teacher and the students. meaningful professional development programs curriculum. comradeship. include format. instructors, facilities, and more.

"Research from over 100 studies indicates that the use of calculators (a) promotes achievement, (b) improves problem-solving skills, and (c) increases understanding of mathematical ideas" (Suydam, 1987). In addition, "students using calculators possess a better attitude toward mathematics and an especially better self-concept in mathematics than non-calculator students. This statement applies across all grades and ability levels" (Hembree and Dessart, 1986). There is a strong need for meaningful professional development in the area of the use of technology in the mathematics classroom.

III. Methodology

The West Chester University Teachers Teaching with Technology In-service/Preservice Professional Development Program was founded in 1995. Under the aegis of the program all day week long graphing handheld institutes or three day graphing handheld institutes are hosted for mathematics teachers. During the school year two or three day follow up institutes are also offered. These institutes

instructed by Texas are Instruments professionals who are well trained in graphing handheld methodology and technology. The institute's curriculum is written bv mathematicians and mathematics educators who are well versed in the integration of the graphing handheld into the mathematics curriculum. The graphing handhelds used are one of the TI models, such as the TI-84 Plus Silver Edition, the TI-89 Titanium, the new touchpad TI-Nspire, the Voyage 200, or the new touchpad TI-Nspire (CAS). The institute's instructors also use many other types of technology during the institutes, including the CBR, the CBL2, the computer, TIinteractive software, and so forth.

During the summer 2009, the Program's director collected data from the participants in both the three day and five day institutes using an attitudinal survey which is filled out by the participants both at the beginning and at the end of the institute. The survey questions deal with graphing handheld usage in the mathematics classroom and also with the teacher's attitudes concerning graphing handheld usage in the mathematics classroom. The purpose of the graphing handheld institutes is not only to in-service/pre-service training provide for mathematics teacher but also to enhance their attitudes toward graphing handheld usage in the mathematics classroom so as to encourage them to appropriately use the graphing handheld in their classroom instruction.

IV. The Results

Questionnaires were evaluated from 63 participants to evaluate their attitudes toward handheld technology in the classroom. Among these 63 participants, 23 of them attended a three day-long workshop and 40 of them attended a week-long workshop; Ninety two percent of them were between 20 and 60 years of age; About half of them were male (44%); The years of teaching experience were relatively evenly distributed from "5 years or less" to "21 years or more;" Around half of the teachers earned a bachelors degree or masters degree and the other half earned a post masters degree. Most of the participants (79%) were senior high school mathematics teachers.

| Table 1: Demographic Inform | mation for the 63 |
|-----------------------------|-------------------|
| workshop participants | |

| Attribute | Categories | Percent (%) |
|-----------|------------|-------------|
| | | |

| workshop Three day-long 37 Age 20-29 10 30-39 30 40-49 60 or more 6 Missing 2 Gender Male 44 Female 54 Missing 2 Years of Teaching 5 or less 17 Experience 6-10 16 11-15 22 16-20 13 21 or more 30 Missing 2 Highest Degree BA/BS 22 Earned Middle/Junior 19 Teacher Senior 79 Missing 2 2 Certification Area Elementary 3 Education Secondary other 8 Missing 5 5 Teaching Algebra I 14 Assignment Algebra I 14 Assignment Algebra I 14 Assignment in 201-500 2 | Workshap tupo | Maak lang | 60 |
|---------------------------------------------------------------------------------------------------------------------------------------------------------------------------------------------------------------------------------------------------------------------------------------------------------------------------------------------------------------------------------------------------------------------------------------------------------------------------------------------------------------------------------------------------------------------------------------------------------------------------------------------------------------------------------------------------------------------------------------------------------------------------------------------------------------------------------------------------------------------------------------------------------------------------------------------------------------------------------------------------------------------------------------------------------------------------------------------------------------------|--------------------|--------------|-----|
| Three day-long workshop 37 workshop Age 20-29 10 30-39 30 40-49 16 50-59 37 60 or more 6 Missing 2 Gender Male 44 Female 54 Missing 2 Years of Teaching 5 or less 17 Experience 6-10 16 11-15 22 16-20 16-20 13 21 21 or more 30 Missing 2 Highest Degree BA/BS 22 Earned MA/MS 25 MA/MS+ 49 0 Doctorate 3 3 Type of School Middle/Junior 19 Teacher Secondary 84 Mathematics Secondary other 8 Secondary other 8 14 Assignment Algebra I 14 Assignment <td>Workshop type</td> <td>Week-long</td> <td>63</td> | Workshop type | Week-long | 63 |
| workshop Age 20-29 10 30-39 30 40-49 16 50-59 37 60 or more 6 Missing 2 Gender Male 44 Female 54 Missing 2 Years of Teaching 5 or less 17 Experience 6-10 16 11-15 22 16-20 13 21 or more 30 Wissing 2 2 Highest Degree BA/BS 22 BA/BS 22 2 Highest Degree BA/BS 22 Ma/MS+ 49 0 Doctorate 3 3 Type of School Middle/Junior 19 Teacher Secondary 84 Mathematics Secondary 84 Mathematics Secondary 84 Mathematics Secondary 84 Missing | | | 37 |
| Age 20-29 10 30-39 30 40-49 16 50-59 37 60 or more 6 Missing 2 Gender Male 44 Female 54 Missing 2 Years of Teaching 5 or less 17 Experience 6-10 16 11-15 22 16-20 13 21 or more 30 Missing 2 Highest Degree BA/BS 22 Earned MA/MS 25 MA/MS+ 49 0 Doctorate 3 3 Type of School Middle/Junior 19 Teacher Senior 79 Missing 2 2 Certification Area Elementary 3 Education Secondary 84 Mathematics Secondary 84 Algebra I 14 40 <td></td> <td></td> <td>57</td> | | | 57 |
| 30-39 30 40-49 16 50-59 37 60 or more 6 Missing 2 Gender Male 44 Female 54 Missing 2 Years of Teaching 5 or less 17 Experience 6-10 16 11-15 22 16-20 16-20 13 21 or more 21 or more 30 Missing Highest Degree BA/BS 22 Earned MA/MS 25 MA/MS+ 49 Doctorate Doctorate 3 3 Type of School Middle/Junior 19 Teacher Secondary 84 Mathematics Secondary 84 Mathematics Secondary other 8 Missing 5 5 Teaching Algebra I 14 Assignment Algebra I 40 Both 27 | Ane | | 10 |
| 40-49 16 50-59 37 60 or more 6 Missing 2 Gender Male 44 Female 54 Missing 2 Years of Teaching 5 or less 17 Experience 6-10 16 11-15 22 16-20 13 21 or more 30 Missing 2 16-20 Highest Degree BA/BS 22 Earned MA/MS 25 MA/MS+ 49 0 Doctorate 3 3 Type of School Middle/Junior 19 Teacher Senior 79 Missing 2 2 Certification Area Elementary 3 Education Secondary 84 Mathematics Secondary 84 Masising 5 5 Teaching Algebra I 14 Assignment | Лус | | |
| 50-59 37 60 or more 6 Missing 2 Gender Male 44 Female 54 Missing 2 Years of Teaching 5 or less 17 Experience 6-10 16 11-15 22 16-20 13 21 or more 30 Missing 2 Highest Degree BA/BS 22 Earned MA/MS+ 49 Doctorate 3 Type of School Middle/Junior 19 Teacher Senior 79 Missing 2 2 Certification Area Elementary 3 Education Secondary 84 Mathematics Secondary 84 Mathematics Secondary 84 Mathematics Secondary 14 Assignment Algebra I 14 Assignment 201-500 22 | | | |
| 60 or more6Missing2GenderMale44Female54Missing2Years of Teaching5 or less17Experience6-101611-152216-201321 or more30Missing2Highest DegreeBA/BSEarnedMA/MSMA/MS+49Doctorate3Type of SchoolMiddle/JuniorTeacherSeniorSecondary84MathematicsSecondary other8Missing5TeachingAlgebra IAlgebra I14Assignment201-5002222School501-10001000 or more49Missing2Cartification Area11-151111Size in Algebra I14Assign19Estimated0-200211-100201-50022School501-10001000 or more49Missing2Average Class11-151111Size in Algebra16-202222Classes21-253726-3019 | | | |
| Missing2GenderMale44Female54Missing2Years of Teaching5 or less17Experience6-101611-152216-201321 or more30Missing2Highest DegreeBA/BSEarnedMA/MSDoctorate3Type of SchoolMiddle/JuniorType of SchoolMiddle/JuniorTeacherSeniorSecondary84MathematicsSecondary other8Missing5TeachingAlgebra IAlgebra I14AssignmentAlgebra IAlgebra I14Assignment in201-5002222School501-10004025Missing222Certification AreaElementarySecondary other8Missing5TeachingAlgebra I1443AssignmentAlgebra I4022School501-10001000 or more49Missing2Average Class11-15115ize in Algebra16-2022Classes21-253726-3019 | | | ••• |
| Gender Male 44 Female 54 Missing 2 Years of Teaching 5 or less 17 Experience 6-10 16 11-15 22 16-20 13 21 or more 30 Missing 2 Highest Degree BA/BS Earned MA/MS Doctorate 3 Type of School Middle/Junior Teacher Senior Secondary 84 Mathematics Secondary Secondary other 8 Missing 5 Teaching Algebra I Algebra I 14 Assignment Algebra I Missing 19 Estimated 0-200 Enrollment in 201-500 School 501-1000 Missing 2 Average Class 11-15 Size in Algebra 16-20 Quo or more 49 | | | |
| Female 54 Missing 2 Years of Teaching Experience 5 or less 17 6-10 16 11-15 22 16-20 13 21 or more 30 Missing 2 Highest Degree BA/BS 22 Earned MA/MS 25 MA/MS+ 49 0 Doctorate 3 3 Type of School Middle/Junior 19 Teacher Senior 79 Missing 2 2 Certification Area Elementary 3 Education Secondary 84 Mathematics Secondary other 8 Missing 5 1 Teaching Algebra I 14 Assignment Algebra I 40 Both 27 1 Missing 19 1 Estimated 0-200 2 Enrollment in 201-500 | Gondor | | |
| Missing2Years of Teaching Experience5 or less17Experience6-101611-152216-201321 or more30Missing2Highest DegreeBA/BS22EarnedMA/MS25MA/MS+49Doctorate3Type of SchoolMiddle/Junior19TeacherSenior79Missing2Certification AreaElementary3EducationSecondary84MathematicsSecondary otherSecondary other8Missing5TeachingAlgebra I14AssignmentAlgebra I40Both27Missing19Estimated0-2002Enrollment in201-50022School501-1000251000 or more49Missing2Average Class11-1511Size in Algebra16-2022Classes21-253726-3019 | Genuei | | •• |
| Years of Teaching Experience 5 or less 17 Experience 6-10 16 11-15 22 16-20 13 21 or more 30 Missing 2 Highest Degree BA/BS 22 Earned MA/MS 25 MA/MS+ 49 Doctorate 3 Type of School Middle/Junior 19 Teacher Senior 79 Missing 2 2 Certification Area Elementary 3 Education Secondary 84 Mathematics Secondary other 8 Missing 5 5 Teaching Algebra I 14 Assignment Algebra II 40 Both 27 1000 Missing 19 5 Estimated 0-200 2 Enrollment in 201-500 22 School 501-1000 25 <td< td=""><td></td><td></td><td>• •</td></td<> | | | • • |
| Experience 6-10 16 11-15 22 16-20 13 21 or more 30 Missing 2 Highest Degree BA/BS 22 Earned MA/MS 25 MA/MS+ 49 0 Doctorate 3 3 Type of School Middle/Junior 19 Teacher Senior 79 Missing 2 2 Certification Area Elementary 3 Education Secondary 84 Mathematics Secondary other 8 Missing 5 5 Teaching Algebra I 14 Assignment Algebra I 40 Both 27 1000 22 Enrollment in 201-500 22 1000 or more School 501-1000 25 1000 or more Missing 2 2 2 Average Class 11-15 < | Veere of Teaching | | |
| 11-15 22 16-20 13 21 or more 30 Missing 2 Highest Degree BA/BS 22 Earned MA/MS 25 MA/MS+ 49 0 Doctorate 3 3 Type of School Middle/Junior 19 Teacher Senior 79 Missing 2 2 Certification Area Elementary 3 Education Secondary 84 Mathematics Secondary other 8 Secondary other 8 14 Assignment Algebra I 14 Assignment Algebra II 40 Both 27 1000 Missing 19 2 Estimated 0-200 2 Enrollment in 201-500 22 School 501-1000 25 1000 or more 49 Missing 2 Averag | | | •• |
| 16-201321 or more30Missing2Highest DegreeBA/BS22EarnedMA/MS25MA/MS+49Doctorate3Type of SchoolMiddle/Junior19TeacherSenior79Missing2Certification AreaElementary3EducationSecondary84MathematicsSecondary other8Missing55TeachingAlgebra I14AssignmentAlgebra II40Both27MissingEstimated0-2002Enrollment in201-50022School501-1000251000 or more49Missing2Average Class11-1511Size in Algebra16-2022Classes21-253726-3019 | Experience | | |
| 21 or more30Missing2Highest DegreeBA/BS22EarnedMA/MS25MA/MS+49Doctorate3Type of SchoolMiddle/Junior19TeacherSenior79Missing2Certification AreaElementary3EducationSecondary84MathematicsSecondary other8Secondary other8Missing5TeachingAlgebra I14AssignmentAlgebra II40Both27Missing19Estimated0-2002Enrollment in201-50022School501-1000251000 or more49Missing2Average Class11-1511Size in Algebra16-2022Classes21-253726-3019 | | | |
| Missing2Highest DegreeBA/BS22EarnedMA/MS25MA/MS+49Doctorate3Type of SchoolMiddle/Junior19TeacherSenior79Missing2Certification AreaElementary3EducationSecondary84MathematicsSecondary otherSecondary other8Missing5TeachingAlgebra I14AssignmentAlgebra II40Both27Missing19Estimated0-2002Enrollment in201-50022School501-1000251000 or more49Missing2Average Class11-1511Size in Algebra16-2022Classes21-253726-3019 | | | |
| Highest Degree EarnedBA/BS22EarnedMA/MS25MA/MS+49Doctorate3Type of SchoolMiddle/Junior19TeacherSenior79Missing2Certification AreaElementary3EducationSecondary84MathematicsSecondary other8Missing55TeachingAlgebra I14AssignmentAlgebra II40Both2714Assignment0-2002Enrollment in201-50022School501-1000251000 or more49Missing2Average Class11-1511Size in Algebra16-2022Classes21-253726-3019 | | | |
| EarnedMA/MS25MA/MS+49Doctorate3Type of SchoolMiddle/Junior19TeacherSenior79Missing2Certification AreaElementary3EducationSecondary84MathematicsSecondary other8Missing55TeachingAlgebra I14AssignmentAlgebra II40Both27MissingEstimated0-2002Enrollment in201-50022School501-1000251000 or more49Missing2Average Class11-1511Size in Algebra16-2022Classes21-253726-3019 | | | |
| InitialInitialInitialMA/MS+49Doctorate3Type of SchoolMiddle/Junior19TeacherSenior79Missing2Certification AreaElementary3EducationSecondary84MathematicsSecondary other8Missing55TeachingAlgebra I14AssignmentAlgebra II40Both2714Assignment0-2002Enrollment in201-50022School501-1000251000 or more49Missing2Average Class11-1511Size in Algebra16-2022Classes21-253726-3019 | | | |
| Doctorate3Type of School TeacherMiddle/Junior19Senior79Missing2Certification AreaElementaryEducation Secondary84Mathematics Secondary other8Missing5TeachingAlgebra IAlgebra I14AssignmentAlgebra II4090Both27Missing19Estimated0-20022School501-1000501-1000251000 or more49Missing2Average Class11-151111Size in Algebra16-202222Classes21-253726-3019 | Earned | - | |
| Type of SchoolMiddle/Junior19TeacherSenior79Missing2Certification AreaElementary3EducationSecondary84MathematicsSecondary other8Secondary other8Missing5TeachingAlgebra I14AssignmentAlgebra II40Both27Missing19Estimated0-2002Enrollment in201-50022School501-1000251000 or more49Missing2Average Class11-1511Size in Algebra16-2022Classes21-253726-3019 | | - | |
| TeacherSenior79Missing2Certification AreaElementary3EducationSecondary84MathematicsSecondary otherSecondary other8Missing5TeachingAlgebra I14AssignmentAlgebra II40Both27Missing19Estimated0-2002Enrollment in201-50022School501-1000251000 or more49Missing2Average Class11-1511Size in Algebra16-2022Classes21-253726-3019 | | | |
| Missing2Certification AreaElementary3EducationSecondary84MathematicsSecondary otherSecondary other8Missing5TeachingAlgebra I14AssignmentAlgebra II40Both27Missing19Estimated0-2002Enrollment in201-50022School501-1000251000 or more49Missing2Average Class11-1511Size in Algebra16-2022Classes21-253726-3019 | | | |
| Certification AreaElementary Education3EducationSecondary Mathematics84MathematicsSecondary other Missing8TeachingAlgebra I14AssignmentAlgebra II Both40Both27Missing19Estimated0-2002Enrollment in School201-50022School501-100025Missing2Average Class11-1511Size in Algebra16-2022Classes21-253726-3019 | Teacher | | |
| EducationSecondary84MathematicsSecondary other8Missing5TeachingAlgebra IAlgebra II40Both27Missing19Estimated0-200Enrollment in201-500School501-1000Missing2Average Class11-1511Size in Algebra16-2022Classes21-2526-3019 | | 0 | |
| Secondary Mathematics84MathematicsSecondary other8Secondary other8Missing5Teaching Algebra I14AssignmentAlgebra II40Both27Missing19Estimated0-2002Enrollment in201-50022School501-1000251000 or more49Missing2Average Class11-1511Size in Algebra16-2022Classes21-253726-3019 | Certification Area | | 3 |
| Mathematics Secondary other8 MissingTeachingAlgebra I14AssignmentAlgebra II40Both27Missing19Estimated0-2002Enrollment in201-50022School501-100025Missing2Average Class11-1511Size in Algebra16-2022Classes21-253726-3019 | | | |
| Secondary other Missing8Missing5Teaching AssignmentAlgebra I14AssignmentAlgebra II40Both27Missing19Estimated0-2002Enrollment in201-50022School501-1000251000 or more49Missing2Average Class11-1511Size in Algebra16-2022Classes21-253726-3019 | | 5 | 84 |
| Missing5TeachingAlgebra I14AssignmentAlgebra II40Both27Missing19Estimated0-2002Enrollment in201-50022School501-1000251000 or more49Missing2Average Class11-1511Size in Algebra16-2022Classes21-253726-3019 | | | |
| Teaching Assignment Algebra I 14 Assignment Algebra II 40 Both 27 Missing 19 Estimated 0-200 2 Enrollment in 201-500 22 School 501-1000 25 Missing 2 Average Class 11-15 11 Size in Algebra 16-20 22 Classes 21-25 37 26-30 19 19 | | | |
| Assignment Algebra II 40 Both 27 Missing 19 Estimated 0-200 2 Enrollment in 201-500 22 School 501-1000 25 Missing 2 Average Class 11-15 11 Size in Algebra 16-20 22 Classes 21-25 37 26-30 19 19 | | | |
| Both 27 Missing 19 Estimated 0-200 2 Enrollment in 201-500 22 School 501-1000 25 1000 or more 49 Missing 2 Average Class 11-15 11 Size in Algebra 16-20 22 Classes 21-25 37 26-30 19 19 | | | |
| Missing 19 Estimated 0-200 2 Enrollment in 201-500 22 School 501-1000 25 1000 or more 49 Missing 2 Average Class 11-15 11 Size in Algebra 16-20 22 Classes 21-25 37 26-30 19 | Assignment | | |
| Estimated 0-200 2 Enrollment in 201-500 22 School 501-1000 25 1000 or more 49 Missing 2 Average Class 11-15 11 Size in Algebra 16-20 22 Classes 21-25 37 26-30 19 19 | | | |
| Enrollment in School 201-500 22 School 501-1000 25 1000 or more 49 Missing 2 Average Class 11-15 11 Size in Algebra 16-20 22 Classes 21-25 37 26-30 19 | | | |
| School 501-1000 25 1000 or more 49 Missing 2 Average Class 11-15 11 Size in Algebra 16-20 22 Classes 21-25 37 26-30 19 | | | |
| 1000 or more 49 Missing 2 Average Class 11-15 11 Size in Algebra 16-20 22 Classes 21-25 37 26-30 19 | | 201-500 | |
| Missing 2 Average Class 11-15 11 Size in Algebra 16-20 22 Classes 21-25 37 26-30 19 | School | 501-1000 | 25 |
| Average Class 11-15 11 Size in Algebra 16-20 22 Classes 21-25 37 26-30 19 | | 1000 or more | 49 |
| Size in Algebra 16-20 22 Classes 21-25 37 26-30 19 | | Missing | |
| Classes 21-25 37 26-30 19 | | 11-15 | 11 |
| 26-30 19 | Size in Algebra | 16-20 | 22 |
| | Classes | 21-25 | 37 |
| 31 or more 10 | | 26-30 | 19 |
| | | 31 or more | 10 |
| Missing 2 | | Missing | 2 |

Participants' attitudes toward the use of graphing handheld technology in the classroom were assessed before commencing the workshop and after completing the workshop to determine the attitudinal effect of the workshop. Each participants' attitude was measured as an ordinal variable on a 5-point Likert Scale, ranging from 1 =Strongly Agree to 5 =Strongly Disagree.

Paired t-tests were used to test whether there was a statistically significant attitude response score change before and after the workshop. Paired t-tests, rather than independent two sample t-tests, were used because each participant was measured

twice. Among the total 22 attitudinal questions, it was found that for nine of the questions there

was statistically significant attitude response score differences before and after the workshop for the 63 pooled participants (40 participants in the week-long workshop and 23 participants in the three day-long workshop) (Table 2 and Figure 1). This shows the effectiveness of the workshop in changing participant's attitudes toward graphing handheld technology.

Table 2 lists the nine attitudinal questions that were significant for the participants in the workshops. Besides these nine attitudinal questions, there were three more questions where the answers significantly changed before and after the workshop for the week long group (Table 2 and Figure 1). This shows that the week-long workshop was more effective in changing participant's attitudes toward graphing handheld technology than the three day-long workshop.

Table 2: The mean, standard deviation and pvalue for the ATTITUDE question response score that significantly changed before commencing the workshop vs. after completing the workshop based on paired t-test (α =0.05)

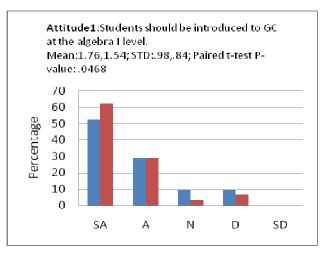
| Question # | Question | Pre- Mean +/-Std Dev | Post- Mean +/-Std Dev | P-Value |
|---------------|----------------------------------------------------------------------------------------------------------------------------------------------------------------------------------------------------|-------------------------------|--------------------------------|---------|
| 1 | Students should be introduced to graphing calculators at the algebra I level. | 1.76+/- 0.98 | 1.54+/- 0.84 | 0.0468 |
| 2 | Graphing calculators allow for algebra classes to cover additional algebraic material (topics) not covered in classed that are not using graphing calculators. | 2.11+/- 0.84 | 1.75+/- 0.82 | 0.0025 |
| 3 | Graphing calculators allow for greater detail and/or difficulty of algebra topics than in classes that are not using graphing calculators. | 1.87+/- 0.71 | 1.62+/- 0.66 | 0.0051 |
| 4 | Graphing calculators allow for omission or de- emphasis of certain algebraic topics. | 2.68+/- 1.10 | 2.38+/- 0.97 | 0.0047 |
| 5 | The graphing calculator is motivational. | 2.16+/- 0.95 | 1.81+/- 0.86 | 0.0011 |

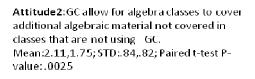
338

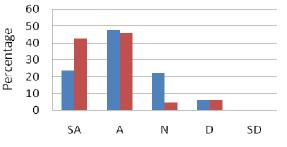
| 6 | Students should not be allowed to use graphing calculators until they have mastered the concepts or procedures. | 3.10+/- 1.03 | 3.46+/- 0.96 | 0.0114 |
|-----|--------------------------------------------------------------------------------------------------------------------------------------------------------------------------------|-----------------|-----------------|---------|
| 7 | Graphing calculators should be used only to check work once the problem has been worked out on paper. | 3.40+/- 0.96 | 3.71+/- 0.81 | 0.0188 |
| 8 | Using graphing calculators will makes students try harder. | 2.79+/- 0.86 | 2.55+/- 0.84 | 0.0123 |
| 9 | I know ways I can use graphing calculators effectively in my classroom. | 2.15+/- 1.08 | 1.63+/- 0.52 | <0.0001 |
| 10* | More interesting algebra problems can be done when students have access to graphing calculators. | 1.98+/- 0.83 | 1.55+/- 0.60 | 0.0028 |
| 11* | Graphing calculators should be required of all algebra students assuming that they would be made available to those who could not afford one. | 1.95+/- 1.04 | 1.60+/- 0.71 | 0.0211 |
| 12* | l am proficient at using graphing calculators. | 2.33+/- 1.23 | 1.98+/- 0.86 | 0.0249 |

* The 40 participants in the week long group

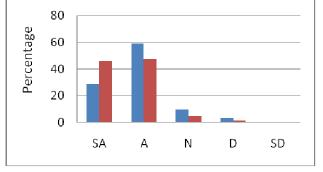
Fig. 1: Participants' attitude toward the use of graphing calculators for nine questions significantly changed for the 63 pooled participants and for an additional three questions significant changes were found for the week-long workshop group of 40 participants.

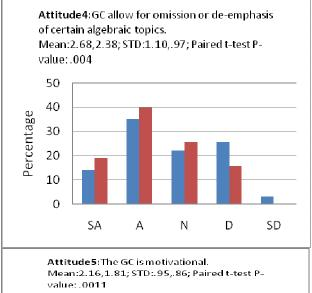


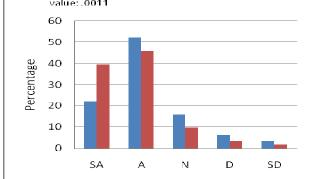


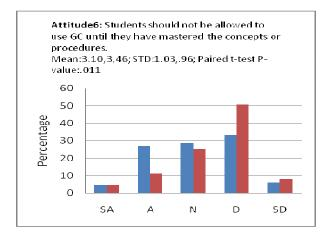


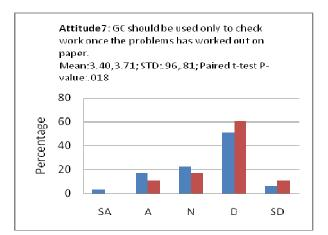
Attitude3:GC allow for greater detail and/or difficulty of algebra topics than in classes that are not using GC. Mean:1.87,1.62; STD:.71,.66; Paired t-test Pvalue:.0051

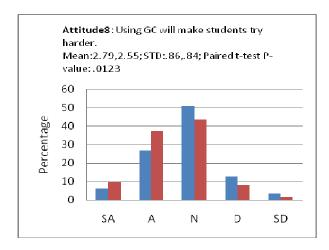


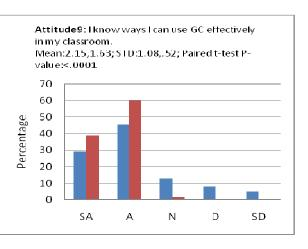


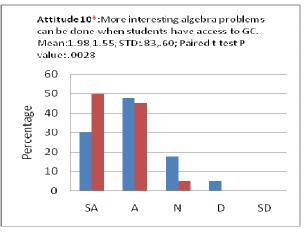


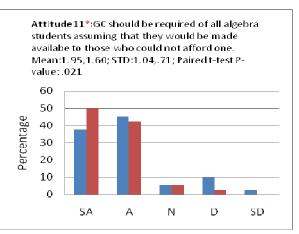


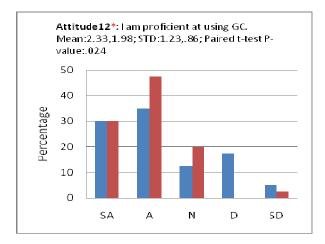












* 40 participants in the week long group.

Independent two sample t-tests were used to test the attitude response score change (the before workshop score minus the after workshop score) difference between the week-long workshop group and the three day-long workshop group. Among 22 attitude questions, six of them were found to be significantly different.

(Table 3 and Figure 2). For example, for questions 3, "Graphing calculators allow for greater detail and/or difficulty of algebra topics than in classes that are not using graphing calculators," the mean attitude response score change before commencing the workshop and after completing the workshop is 0.43 for the week-long group and -0.04 for the three day-long group. We are 99 % confident (1.00-p value) that there is a difference between these two changes.

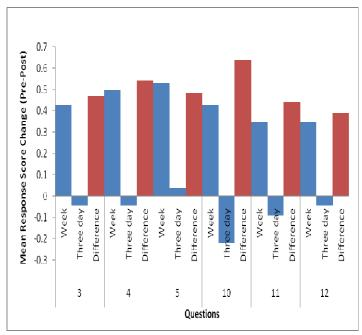
Table 3: The independent two sample t-test results for testing the ATTITUDE question response score change (Pre-workshop minus Post-workshop) difference between the week-long workshop group and the three day-long workshop group.

| Qu est io n # | Group | N | Mean (pre- post) | Std Err | T- test Met hod | P-value |
|------------------------|--------------------|----|------------------------|------------|--------------------------|---------|
| 3 | Week-long (0) | 40 | 0.43 | 0.11 | | |
| | Three day-long (1) | 23 | -0.04 | 0.12 | | |
| | Difference(0-1) | | 0.47 | 0.17 | Pool | 0.0089 |
| | | | | | ed | |
| 4 | Week-long(0) | 40 | 0.50 | 0.13 | | |
| | Three day-long(1) | 23 | -0.04 | 0.13 | | |
| | Difference(0-1) | | 0.54 | 0.20 | Pool | 0.0098 |
| | | | | | ed | |
| 5 | Week-long(0) | 40 | 0.53 | 0.14 | | |
| | Three day-long(1) | 23 | 0.04 | 0.10 | | |

| | Difference(0-1) | | 0.48 | 0.20 | Satt erth wait e | 0.0075 |
|----|-------------------|----|-------|------|---------------------------|--------|
| 10 | Week-long(0) | 40 | 0.43 | 0.13 | | |
| | Three day-long(1) | 23 | -0.22 | 0.14 | | |
| | Difference(0-1) | | 0.64 | 0.21 | Pool ed | 0.0027 |
| 11 | Week-long(0) | 40 | 0.35 | 0.15 | | |
| | Three day-long(1) | 23 | -0.09 | 0.11 | | |
| | Difference(0-1) | | 0.44 | 0.21 | Satt erth wait e | 0.0187 |
| 12 | Week-long(0) | 40 | 0.35 | 0.15 | | |
| | Three day-long(1) | 23 | -0.04 | 0.12 | | |
| | Difference(0-1) | | 0.39 | 0.22 | Satt erth wait e | 0.0430 |

Note: For the actual question please refer to Table 1 according to the question number.

Fig. 2: The ATTITUDE question response score change (Pre-workshop minus Post-workshop) difference between the week-long workshop group and the three day-long workshop group



V Additional Findings

On average, a 5 year increase of a participant's algebra class size is associated with a 0.32 increase of attitude score change (pre minus post) on the question "Students should be

permitted to use the newest graphing calculators (like the TI-92/Voyager 200 which is an algebraic symbolic manipulator) in algebra classes."

On average, a 5 year increase of teaching experience is associated with a 0.23 increase of attitude score change (pre minus post) on the question "When students work with graphing calculators, they do not need to show their work on paper."

On average, the graphing calculator using teacher's attitude score change (pre minus post) for the question "Students understand algebra better if they solve problems using paper and pencil" is 0.81 smaller than for teachers that do not use graphing calculators in class.

On average, the graphing calculator using teacher's attitude score change (pre minus post) for question "I know ways I can use graphing calculators effectively in my classroom" is 1.01 smaller than for teachers that do not use graphing calculators in class.

VI Conclusion

Professional development is essential for teachers not only to stay current and enhance their teaching, but also to positively enhance their attitudes toward various aspects of their teaching. This study shows that the format of the teachers' professional development is as important an aspect of the professional development as is the topic itself. A week long workshop may be just enough time to immerse oneself into the workshop whereas a three day workshop may leave a teacher feeling a little more shallow. Why a week long professional development program was significantly more influential than a three day professional development program is not completely clear. However, since it was statistically shown that a week long program is more effective than a three day program more research in this area is encouraged.

REFERENCES

Ando, Bruno, Baglio, Salvatore, Marletta, [1] Vincenzo and Pitrone, Nicola. (October 17-19. 2009). "Volt-Ammeter Method introducing Principles and developing Technologies to undergraduates." Proceedings of the 8th WSEAS International Conference on Education and Educational Technology (EDU '09): Recent Advances in

Education and Educational Technology. Roberto Revetria, Valeri Mladenov, and Nikos Mastorakis. (Eds.). University of Genova, Genova, Italy: WSEAS Press.

- Butler, Melanie. (November 21-23, 2008). [2] "Professional Development for Teachers Using Technology." Proceedings of the 7th WSEAS International Conference on Education and Educational Technology (EDU '08): Recent Advances in Education and Educational Technology. Subhas C. Misra, Roberto Revetria, Les M. Sztandera, Mihaiela Iliescu, Azami Zaharim, and Hamed Parsiani. (Eds.). Venice, Italy: WSEAS Press.
- [3] Clutter, Martha. (Spring 1999). Graphing Calculators: The Newest Revolution in Mathematics. *Inquiry*, 4(1), 10-12.
- [4] Edutopia Staff. (March 17th 2008). Why Is Teacher Development Important?: Because Students Deserve the Best. Retrieved October 3rd 2010, from http://www.edutopia.org/teacherdevelopment-introduction
 [5] Callitano, Cail, Boland, Justin and Fong
- [5] Gallitano, Gail, Boland, Justin and Fong, Fansen. (February 2009). The Attitudinal Effect of a Week Long Graphing Handheld In-service/Pre-service Training Institute on Mathematics Teachers. *THE MATHMATE*, 32(2).
- [6] Hembree, Ray and Dessart, Donald J. (1986). Effects of Hand-Held Calculators in Precollege Mathematics Education: A Meta-Analysis. *Journal for Research in Mathematics Education*, 17, 83-89.
- Iver, Vijavan Gurumurthy. (July 1-3, 2009). [7] "Some Innovative Methods to Improve the Quantity and Quality of Engineering Education and Research." Proceedings of the 5th WSEAS/IASME International Conference on Educational Technologies (EDUTE' 09). Advanced Educational Technologies. Leonid Perlovsky, Dionysios D. Dionysiou, Lotfi A. Zadeh, Milivoje M. Kostic, Concepcion Helmut Jaberg, Gonzalez, Nikos E. Mastorakis. Azami Zaharim and Kamaruzaman Sopian. (Eds.). University of La Laguna, Tenerife, Canary Islands, Spain: WSEAS Press.
- [8] Koolbreeze III, Angus L. (August 28th 2009). Teachers and Principals: Why Continued Professional Development is Important. Retrieved October 3rd 2010, from http://www.associatedcontent.com/article/20 99697/teachers_and_principals_why_continu ed...
- [9] Pomerantz, Heidi. (December 4th 1997). The Role of Calculators in Math Education.

The Urban Systematic initiative/Comprehensive Partnership for Mathematics and Science Achievement (USI/CPMSA).

- [10] Suydam, Marilyn N. (1987). Research on Instruction in Elementary School Mathematics: A Letter to Teachers. Columbus, OH: ERIC Clearinghouse for Science, Mathematics, and Environmental Education. (ERIC Document Reproduction Service No. ED 293 728).
- [11] Viamonte, Ana Julia. (May 3-6, 2010). "The Computer in the Teaching of Mathematics." Proceedings of the 6th WSEAS/IASME International Conference on Educational Technologies (EDUTE '10). Advanced Educational Technologies. Ali Kallel, Abdelhamid Hassairi, Cornelia Aida Bulucea, and Nikos Mastorakis. (Eds.). Kantaoui, Sousse, Tunisia: WSEAS Press.
- [12] Wu, Hung-Hsi. (May 1999). Professional Development of Mathematics Teachers. *Notices of the AMS*, 46(5), 535-542.

The first author Dr. Gail Gallitano was born in Hackensack, NJ, USA. She earned a B.S. in mathematics from Monmouth University, NJ, in 1972, an M.S. in applied mathematics from Fairleigh Dickinson University, NJ, in 1974, and a M.A. in educational administration, M.Ed. in mathematics education and an Ed.D. in mathematics education in 1983 from Columbia University Teachers College, New York City, New York, USA.

She currently works at West Chester University, PA where she is a full professor of mathematics and mathematics education. She is the Graduate Coordinator for the Department of Mathematics and also the founder and director of The West Chester University Teachers Teaching with Technology Pre-Service/In-Service Professional Development Program. Prior to coming to West Chester University she worked as a mathematics professor at Shippensburg University, PA and before that at Montclair University, NJ. She also worked as the microcomputer coordinator and the middle school mathematics department Chair for the Clifton Public Schools, Clifton, NJ and as a high school mathematics teacher at Ridgefield Memorial High School, Ridgefield, NJ. Her areas of interest are professional development both at the pre-service and in-service level for teachers of mathematics, and, the effective use of technology in the mathematics classroom. She has founded several professional development programs and is well published in this area and others.

Dr. Gallitano is a member of the Pennsylvania Council of Teachers of Mathematics (PCTM), the National Council of Teachers of Mathematics (NCTM), the MAA (Mathematical Association of America), the ACM (Association of Computing Machinery), and Kappa Delta Pi, Columbia University Teachers College since 1982. Professor Gallitano is the recipient of the 2004 Faculty Merit Award, West Chester University, West Chester, PA for her extensive work in the area of professional development for high school/middle school mathematics/science teachers.

The second author Kathleen Bunt Jackson was born in Philadelphia and has lived in Eastern Pennsylvania her entire life. Kathleen earned her B.S. in mathematics education from West Chester State College, now West Chester University of PA in 1967, and her Ed.D. in mathematics education in 1997 from Temple University in Philadelphia, PA.

She taught Middle and High School mathematics for 25 years. She presently is Associate Professor and Chair of the Department of Mathematics at West Chester University of PA where she has taught for ten years. Her area of interest is in teacher training for teaching mathematics, particularly at the elementary level.

Dr. Jackson is a member of The Pennsylvania Council of Teachers of Mathematics (PCTM), The National Council of Teachers of Mathematics (NCTM), Mathematics Association of America (MAA), and Association of Mathematics Teacher Educators (AMTE).